


**5TH AXIS PRO CAD-CAM SOFTWARE** 







#### **CAPABILITIES**


BobCAD-CAM v26 is a complete 2D and 3D hybrid modeling system, providing you with a wide range of design utilities for creating simple or complex part models. Our easy-to-use, intuitive CAD interface allows you to quickly design parts from start to finish. The software provides customizable toolbars so you can quickly access frequently used drawing features, create shortcuts, and set up the interface so you are working the way your prefer to design your parts.

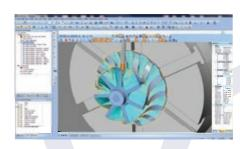
Verify geometry and edit your drawings on-the-fly by using a wide range of simple CAD features. Whether you import the CAD file or create it in BobCAD-CAM, you have the ability to create part prints will full dimensions.

"It's powerful enough for your mold designs and easy enough for your weekend projects."

# CAD FILE IMPORTS

- CAD Legacy BobCAD-CAM
- DXF AutoCAD
- DWG AutoCAD
- STEP, STP Step
- IGES, IGS Iges
- SAT ACIS
- 3DM Rhino
- X T Parasolids
- X\_B Parasolids
- SLDPRT SolidWorks
- BBCD BobCAD-CAM
- STL Stereo Lithography





# FEATURES INCLUDE

- Snap Point Selection
- Selection Tools & Selection Mask
- Drawing Tools Line, Arcs, Splines
- Rotate, Translate, & Copy
- 3D Solid Modeling Tools
- Boolean Operations
- Surfacing Tools
- · Solid Model Shaded View
- Part Dimensioning
- Layer Manager
- User Coordinate System (UCS)
- Trim & Extend
- 3D Surface Edge Extraction
- Stitch & Un-Stitch Surfaces
- Multiple View Windows
- Clean Up & Optimize / Erase Double Entities
- Hole Patterns
- · Text Vectorization
- Font & Text Manipulation Tools
- Surfaces Creation Tools
- Unlimited Undo/Redo, Cut, Copy & Paste
- Customizable Toolbars & Hot Key Commands



With v26 CAD/CAM software, BobCAD-CAM offers a new, unique concept in CAM technology - Dynamic Machining Strategies™. DMS™ functionality allows users to apply any number of machining operations to a single CAD model feature, as well as allows on-the-fly editing of these operations. The result saves time, since users do not need to re-pick geometry over and over again to apply an operation. All DMS operations are wizard-driven to increase efficiency while giving users high quality toolpaths for CAM. This ability cannot be found anywhere else in the CAM industry for the price.

In the past, machining strategies have been fixed based on the types of operations available. With v26, BobCAD-CAM has moved to support multiple, dynamic operations via DMS on a feature level. A "feature", by definition, is part of the CAD model and pertains to the geometry. When a model is loaded, users may choose any combination of machining operations to machine for one feature. For example, if you want to drill a hole, you may need to use a smaller drill to predrill. With v26, there is no need to edit the Tool Pattern to add the predrill hole; you simply add another drill operation to the hole "feature". This concept is the heart of DMS.

DMS provides improvement for 3, 4 & 5 axis machining. For example, you may add several finish passes simply by adding more operations to the feature. Operations do not share parameters, allowing independent control over each operation. For example, you can have your finish operations start in a different location than your roughing operations without using multiple features.

Ultimately, DMS provides users more flexibility and control in employing machining strategies for each job. All of our CAD/CAM systems come in 32 & 64-bit versions to take advantage of your hardware resources and allow you to create efficient toolpaths.



# CAM CAPABILITIES

### G-Code

- Horizontal and Vertical Mills
- Routers
- Lasers
- Plasma Cutters
- Waterjet

### CAM

- Job Setup Wizard
- CAM Tree
- Customizable Setup Sheets
- Tool Crib
- Stock Wizard
- Multiple Machine Setups
- Material Library
- Material Speed & Feed Library
- Tool Holder Library
- Tool Database
- Customizable Post Processing
- 2D Machining Based on 3D Models
- 3D Simulation
- Cycle Time Calculations
- Machined Part Deviation Analysis
- Work Offset Selection
- Coolant Selection
- Sub Program Output
- G-Code Editor
- RS232 / DNC Communications
- · Laser, Plasma, & Waterjet Toolpath **Specific Tools**

## Drilling

- Center Drill
- Hole
- Tapping
- Bore
- Ream
- Counterbore

## 2.5 Axis Toolpath

- Profiling
- Pocketing
- Engraving
- High Speed Pocketing
- Thread Milling
- Plunge Roughing
- Facing
- Chamfering

# 3 Axis Toolpath\*

- 3 Axis Planar
- 3 Axis Spiral
- 3 Axis Engraving
- 3 Axis Radial
- Z-Level Roughing
- **Z-Level Finishing**
- Advanced Roughing\*
- Flatlands\*
- Equidistant Offset\*
- Pencil\*
- 3D Plunge Roughing High Speed Pocketing\*
  - Rest Machining\*

### 4 & 5 Axis Toolpath

- Indexing
- Wrapping
- Rotary
- **Trimming**
- Parallel Cuts Cuts Along Curve
- Morph Between 2 Curves
- Parallel to Multiple Curves
- **Project Curves**
- Morph Between Surfaces
- Parallel to Surface

## 5 Axis Toolpath

- SWARF Machining
- Multiaxis Roughing
- **High Speed Roughing**

\*3 axis toolpaths are available as options based on milling module selection

# PRODUCTIVITY SUPPORT

### One full year

Premium Service Subscription is included for any new 4 Axis PRO, 5 Axis STD and 5 Axis PRO customer.

### 12 Month Premium Support Service Subscription Includes:

- 1 year of Premium Tech Support
- Updates and upgrades are included during the first 12 months
- Any standard post, up to 3 posts are included After the third standard post, customers are charged \$200 for a 3 axis post and \$200 per axis thereafter
- Unrestricted access to all online training videos that are released
- Two (2) hours of one-on-one training
- Includes up to 3 (three) hours of online set-up time as scheduled with a BobCAD-CAM technician. The appointment may be scheduled after all required forms and post information is received by BobCAD-CAM. Forms will be sent to customer to fill out their machine kinematics and to send sample programs. After all required information is received by BobCAD-CAM, a confirmation will be sent and an appointment can be made two weeks after receipt date.

#### PREMIUM TECHNICAL SUPPORT

- Help Desk Login
- Email Support
- 3 New or Updated Posts-Processors
- Software Updates
- Post-Processor Downloads
- Telephone Support
- Remote Session Support
- Prerecorded Webinars
- Live Webinar Training
- Online Training
- Live Chat
- VIP Remote Sessions
- VIP Priority Call Back

#### **FLEXIBLE TRAINING OPTIONS:**

- Online training with a LIVE instructor
- Face-to-face onsite training at your location
- Instructor led in-house training at our Clearwater, FL headquarters
- Weekly training seminars held across the USA
- FREE Lessons available online and via industry forums
- Certification offered for completed training in BobCAD-CAM software

### CUSTOMER SERVICE AND TECHNICAL SUPPORT:

- Live tech support: 8AM 7PM, EST M-F
- Online documentation available 24/7
- BobCAD LIVE is a support function that runs within the BobCAD software
- Industry forums provide access to thousands of BobCAD-CAM users and help tips and tricks

#### BobCAD-CAM, Inc.

As a worldwide leader in developing innovative solutions for CNC part programming, BobCAD-CAM remains at the forefront in providing both small and large shops with powerful and affordable CAD/CAM products. BobCAD-CAM software delivers cutting-edge CAD/CAM technology for shops looking for an affordable solution in toolpath and G-code programming.

#### SYSTEM REQUIREMENTS

#### Windows (Minimum)

- 1GB RAM
- 128 MB Graphics Adapter\*
- Intel® or AMD® Processors\*\*
- 2GHz Processor
- Windows Vista or Windows 7

#### Windows (Recommended)

- · 6GB RAM or more
- 1GB Graphics Adapter\*
- Intel® or AMD® Processors\*\*
- 2+GHz Processor (Multi-core)
- Windows 7 x64

#### Recommended Vs. Minimum:

The minimum specifications shown mean that BobCAD-CAM software will open and work, however, the minimum requirements do not gauge performance and stability. For BobCAD-CAM to preform reliably at its best, it is highly recommended to meet or exceed the recommended specifications.

Note: Although initial testing has shown that BobCAD-CAM V26 runs on Windows XP SP3, Windows XP is no longer officially supported.


\*BobCAD-CAM's stability is dependent on the graphics card ability to process information. Integrated memory graphics cards may work but are not recommended.

ATI® or NVIDIA® graphics cards with dedicated memory are recommended. The graphics card's software driver must be updated to the current software drivers released by the graphics card manufacturer.

\*\*BobCAD-CAM is not supported on Apple Macintosh® -based machines. Some customers have shown success in running BobCAD-CAM in a Virtual Windows environment on Mac computers using Boot Camp. While the end user may choose to run Windows on a MAC®, this is not supported by BobCAD-CAM Inc.

### **EXPAND YOUR CAPABILITIES**

WITH THESE POWERFUL ADD ON TOOLS!





Office 3 Evans Business Centre Dane St, Rochdale OL12 6XB Contact: Peter Gillespie

TEL:01706 861717 MOB: 07775 860661